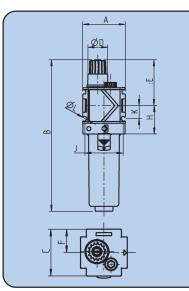
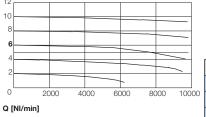
ewo





Rates of flow

p2 [bar] G 3/8 12 10 8 6 2 0 2000 3000 4000 5000 6000 1000 7000 Q [NI/min] p2 [bar] G 3/4 12

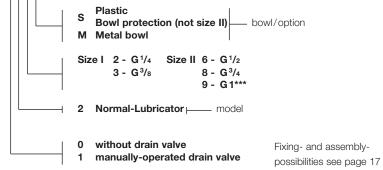


Lubricator Type 483 variobloc G¹/₄ – G1



Lubricators add a fine oil fog to the compressed air, this effecting a constant and reliable lubrication of pneumatically controlled compressed air tools, valves and cylinders etc... Refilling oil while under pressure is possible. Needle valve for oil adjustment with high drop constancy for long periods of time. Also available with metal sight dome.

Thread G 1/4 G³/8 G 1/2 G3/4 G1*** Nominal rates of flow* 3400 NI/min 4400 NI/min 4600 NI/min 7500 NI/min Pre-pressure (p1) max. 16bar/20bar with metal bowl Max. operating temperature 50°C** Oil volume 50 cm³ 125 cm³ Lubricator function from 501/min from 1501/min Sort of oil according to DIN 51524 - ISO VG 32 Material Housing zinc alloy Plastic bowl polycarbonate NBR Seals 300 g 800g (G1 = 1260g)Weight measured at 6 bar pre-pressure (p1), and $\Delta p=1$ bar ** 80°C with metal bowl and oiler dome out of metal *** mounting plates with G1 see page 17 special option - how to order: 483.x x x x



Recommended oil see chapter 8

Oil containers made of plastic (polycarbonate) are attached by oil additives, anti-frost or synthetic oils. We therefore recommend normal lubricating oils of approx. 22 to 32 cSt at 40°C (in the case of striking tools up to 68 cSt). Metal containers should be used for other oils, especially for low-temperature oils. Also recommended is a metal lubricator adjusting cap.

L.

Ш

Accessories and main spare parts

Oiler dome out of plastic	483-6	423-179						
Oiler dome out of metal	483-21	423-65						
Plastic bowl without drain valve	483-7	483-110						
Plastic bowl with protection cap	483-24	-						
Metal bowl without drain valve	483-10	483-113						
Metal bowl with manually-operated drain valve	480-28	480-213						
Bowl protection	480-25	-						
Wear parts								
Regulation insert	483-3	-						

Dimensions [mm]

00	Thread	А	В	С	ØD	Е	F	Н	J	К	ØL
	G $^{1}\!/_{4}$ and G $^{3}\!/_{8}$	48	171	48	22	52	24	32	43	14,5	4,4
	G $^{1}\!/_{2}$ and G $^{3}\!/_{4}$	70	224	70	22	57	35	44	62	18	5,4
	G1***	125	224	70	22	57	35	44	62	18	5,4

Upon request:

